





# DOORLITE COLLECTION

www.trimlite.com



Homes come in every shape, size and design. So, whether your home is old or new, big or small, Contemporary or Colonial, finding a glass style that compliments what you have is important.

Our designers understand this. They have created designs that are simple to intricate, clear to obscure. This is where solid metals, textured and beveled glass come together to create true works of art. Everyone is different and so are our designs.

Let Trimlite help you create a front entrance that will be the focal point of your home and a true reflection of your taste and style. So now, it's your time to choose.




# TABLE OF CONTENTS

|   | Privacy Guide  |                 | 4-5   | Manhattan      | Patina                         | 34    |
|---|----------------|-----------------|-------|----------------|--------------------------------|-------|
|   | Specifications |                 | 6-7   | Everton        | Patina and Zinc                | 35    |
|   | Design Guide   |                 | 8-11  | Lexington      | Patina                         | 36-37 |
| M | Winslow        | Patina and Zinc | 12    | Royston        | Patiina                        | 38    |
| M | Pemberton      | Wrought Iron    | 13    | Niagara        | Brass, Patina and Zinc         | 39    |
| M | Lonsdale       | Sandblast       | 14    | Perimeter      | Sandblast                      | 40-41 |
|   | Granville      | Patina          | 15    | Verona         | Wrought Iron                   | 42    |
|   | Eastmont       | Patina          | 16-17 | Riverton       | V-Groove                       | 43    |
|   | Modena         | Patina and Zinc | 18-19 | Retro Series   |                                | 44-45 |
|   | Hollister      | Patina          | 20-21 | Solution Serie | s                              | 46-49 |
|   | Canterbury     | Patina          | 22-23 | Internal Blind | <b>s</b> Raise, Lower and Tilt | 50-51 |
|   | Adelaide       | Patina          | 24-25 | Venting        |                                | 52-55 |
|   | Artisan        | Patina          | 26-27 | Clear One Lit  | es                             | 56    |
|   | Harlow         | Patina          | 30-31 | Internal Grids |                                | 57    |
|   | Sullivan       | Sandblast       | 32    | Mix and Matc   | h                              | 58    |
|   | Waterton       | Patina          | 33    |                |                                |       |

## PRIVACY GUIDE

Trimlite offers an extensive line of designs to choose from and the degree of openness or obscurity varies considerably. To help your decision making process we have photographed each design under controlled circumstances so that you can see the difference. With each picture, we have included a number which represents the 'Privacy Level' for that particular design. This number will be referenced on the individual product page as well. Note: this 'guide' is subjective. It should only be used when comparing Trimlite designs.

B: BRASS WI: WROUGHT IRON P: PATINA Z:ZINC





#### **COMPLETELY CLEAR**

Objects can be clearly seen through the glass from the opposite side.

#### **DIFFUSED/DISTORTED**

Objects are distorted, but can still be detected from the opposite side.

#### COMPLETELY OPAQUE

Only light will travel through from the opposite side.




PRIVACY

Modena P18 | P.Z



Niagara P39 | B.P.Z. 7



Pemberton P13 | WI 9



Perimeter P40



Riverton P43



Royston P38 | P



Sullivan P32



Verona P42 | WI



Waterton P33 | P



Winslow P12 | P.Z.

Please Note: Due to ongoing product development Trimlite reserves the right to make changes in design, materials and specifications without notice. Please contact your dealer for more information.

Doorlites featured in either smooth (white), woodgrain (stained), or fir (stained) fiberglass doors. Some exceptions apply.

## **SPECIFICATIONS**

### CONSTRUCTION

- Handcrafted, our decorative glass panels stay true to their stained glass roots.
- Our selection of premium art glass and bevels, which makes our designs come to life, are hand cut and fitted. Careful consideration is given to choosing textures, complementing elements are crucial to a design's given appeal.
- Using solid metals, where all of the joints are soldered by hand, ensures the panels will be strong enough to withstand daily use.
- Once assembled, the panel undergoes a thorough cleaning and inspection process. This attention to detail is our assurance of quality to you.

#### **GLASS VARIATION**

Decorative pattern glass is handmade. Through this process, slight imperfections or discolourations are inherent characteristics of all handcrafted glass. Bubbles or seeds, slight surface flaws and subtle variations in textures vary depending on the pattern. Some glass patterns, like Swirl and Drawn, are more likely to have these inclusions. They are not considered defects.



Swirl Glass Detail



Drawn Glass Detail

### **CAMING OPTIONS**

Hand soldered metals in 3 finishes. See individual product pages for availability.



**Brass Caming**Subtle gloss finish that defines luxury and style.



**Patina Caming**Black satin finish offers
a rustic or antique look to
your home.



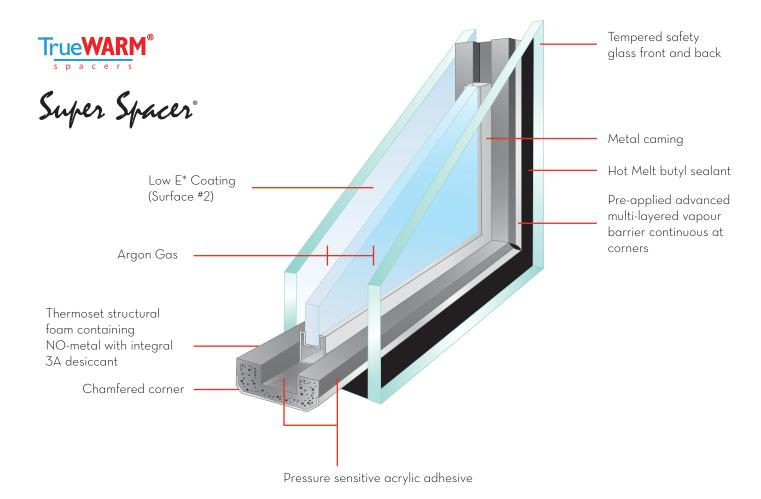
**Zinc Caming**Brushed chrome appearance brings a contemporary look to your entrance.

#### INSULATING SYSTEM

All Trimlite Decorative Doorlites are made with Super Spacer® Cushion Edge™, a flexible, U-shaped, silicone foam tape product used to wrap around and cushion our center decorative panel. Featuring a vapor barrier backing, the product used in combination with Hot Melt butyl, provides a superior Warm-Edge seal.

#### PERFORMANCE FEATURES

- Warm-Edge Benefits: Superior silicone foam insulation, low thermal conductivity
- Silicone Foam Features: Excellent UV resistance and extreme temperature performance
- Dual-Seal Performance: Chamfered corners for increased sealant depth
- Tempered Safety Glass for your piece of mind
- Low E\* with Argon Gas for your comfort



All Trimlite Doorlites are certified by the National Accreditation and Management Institute, Inc. (NAMI).

All Trimlite products are energy tested. Consult your dealer for specific energy ratings.

Warranties: Our products are covered by separate limited warranties. Please contact your dealer for more information.

SuperSpacer®, TrueWarm® and Cushion Edge™ are all registered trademarks of QUANNEX BUILDING PRODUCTS.

\*Our doorlites are available with Low E and Argon. However, some exceptions may apply. Contact your dealer for more details.


## DESIGN IDEAS | MODERN FARMHOUSE



A balanced blend of modern and rustic, the Modern Farmhouse style continues to be a rising trend. We paired some of our favorite door and glass options that intelligently mix modern and traditional.



## DESIGN IDEAS | CONTEMPORARY



Contemporary homes reflect the architecture and design of today. They represent smart design and curb appeal. We selected several doors that we believe represent the ethos of now and can be loved forever.



SMO00 with 2203 6-Lite Solution Series Sandblast



SMO00 with 0806 5-Lite Sandblast



SMO00 with 2264 Granville



OAK40 with 2264 Perimeter

### DESIGN IDEAS | CRAFTSMAN



Craftsman homes emphasize hand-worked touches and beautiful detailing. Popularized at the turn of the 20th Century, it remains a popular design aesthetic. We have recommended several door and glass options that give you the beautiful detailing a craftsman home requires.



SMO22 with 2236 Artisan



OAK24 with 2248 Royston



SMO00 with 2264 Manhattan



OAK40 with 2208 Waterton



SMO03 with 2215 Harlow

## DESIGN IDEAS | TRADITIONAL



Traditional homes are comforting and classic. Their interiors are calm, orderly and familiar. Everything matches and is consistent. We suggest these doors for completing the look in a traditional home style and décor.



SMO24 with 1842OV Everton



OAK24 with 2248 Riverton



SMO40 with 2236 Niagara




OAK24 with 2248 Everton



SMO00 with 2264 Canterbury

## Winslow







O848 / 2248 / O848 Zinc



O836 / 2236 / O836 Patina



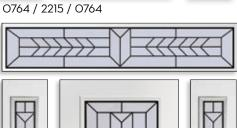
0764 / 2264 / 0764 with Custom Transom Zinc


Shown in Patina

## **Pemberton**





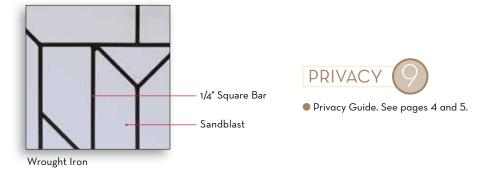




O764 / 2264 / O764 with Custom Transom

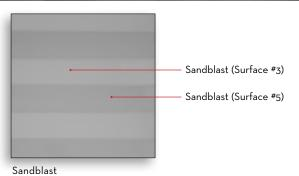


| Pemberton  | 0836* | 2236* | 0848 | 2248 | 0764* | 2264 | 2215* |  |
|--|-------|-------|------|------|-------|------|-------|--|
| Forged Iron  | •     | •     | -    | •    | •     | -    | •     |  |
| NOTE: Custom transom and sidelites are available. Contact your local dealer for more information. *Available with Solution Series frame. |       |       |      |      |       |      |       |  |

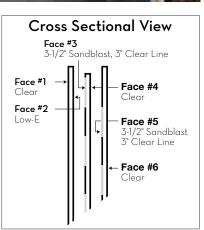


## Lonsdale





| Lonsdale   | 2236* | 2248 | 2264 |  |  |  |  |
|--|-------|------|------|--|--|--|--|
| Sandblast  | -     | -    | -    |  |  |  |  |
| NOTE: Custom transom and sidelites not available for this design. We recommend 100% Sandblast as an option.  *Available with Solution Series frame |       |      |      |  |  |  |  |





Privacy Guide. See pages 4 and 5.








## Granville



0848 / 2248 / 0848





O836 / 2236 / O836

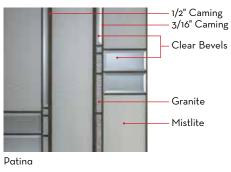


0764 / 2215 / 0764 with Custom Transom











Privacy Guide. See pages 4 and 5.

## **Eastmont**








0764 / 2264 / 0764 with Custom Transom





2264 (8ft entry)




## Modena





2236 / 2236 Zinc



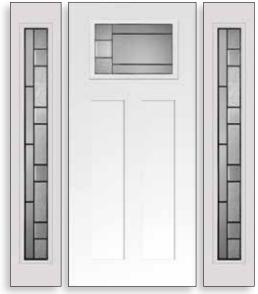
O764 / 2215 Patina (x3)




2264 / O764 Patina



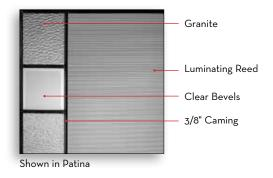
O848 / 2248 / O848 with Custom Transom Zinc



O764 / 2215 / O764 Patina



Mainlites and Sidelites are reversible. Simply rotate the insert to create the look that works for you.






• Privacy Guide. See pages 4 and 5.

## Hollister

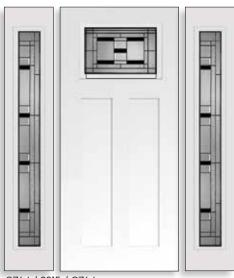









2215



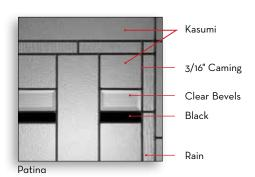
0764 / 2215 / 0764



O836 / 2236 / O836



Sidelites are reversible. Simply rotate the insert to create the look that works for you.




O848 / 2248 / O848 with Custom Transom



Privacy Guide. See pages 4 and 5.

## Canterbury







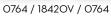


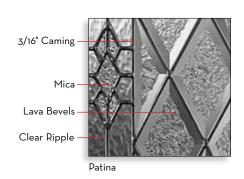
O836 / 2236 / O836

2210C

0848 / 2248 / 0848









Privacy Guide. See pages 4 and 5.

## Adelaide







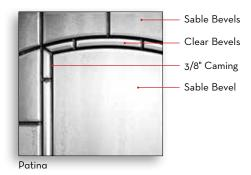


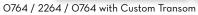
O836 / 2236 / O836















Privacy Guide. See pages 4 and 5.

## Artisan

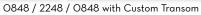






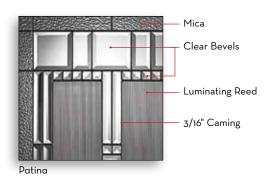








O880 / 2280 / O880 (8ft entry)





Privacy Guide. See pages 4 and 5.






▲ Glass: Sandblast 2203 (x6) Door: SMOOO Sidelites: Direct Set Sandblast









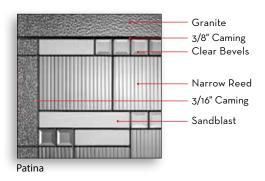








2248 / 2248





Privacy Guide. See pages 4 and 5.



## Sullivan





0836 / 2236 / 0836



0848 / 2248 / 0848





0764 / 2064 / 0764 with Custom Transom



0848 / 2248 / 0848







0764 / 2208 / 0764



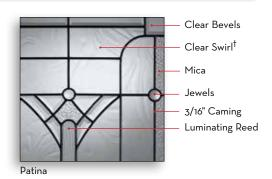
| Waterton | 0836* | 2236* | 0848 | 2248 | 0764* | 2264 | 2208* |
|----------|-------|-------|------|------|-------|------|-------|
| Patina   | •     | •     | •    | •    | •     | •    | •     |

NOTE: Custom transom and sidelites are available. Contact your local dealer for more information. \*Available with Solution Series frame.




• Privacy Guide. See pages 4 and 5.

<sup>†</sup>Swirl glass often contains small bubbles/surface imperfections. They are not considered defects. See page 6 for more information.



## Manhattan





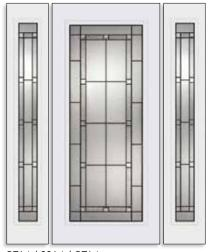
0848 / 2248 / 0848



O836 / 2236 / O836 with Custom Transom









0764 / 2264 / 0764

2215

• Privacy Guide. See pages 4 and 5.

## **Everton**





O836 / 2236 / O836 Patina



0848 / 2248 / 0848 Zinc



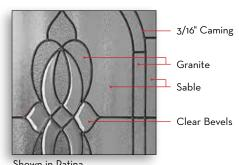
0764 / 2264 / 0764 with Custom Transom Zinc



Privacy Guide. See pages 4 and 5.

| Everton | 0836* | 2236* | 0848 | 2248 | 0764* | 2264 | 1842OV |
|---------|-------|-------|------|------|-------|------|--------|
| Patina  |       |       | •    |      | •     | •    | -      |
| Zinc    |       |       |      |      |       |      |        |

 $NOTE: Custom\ transom\ and\ sidelites\ are\ available.\ Contact\ your\ local\ dealer\ for\ more\ information.$ \*Available with Solution Series frame.



Shown in Patina

## Lexington





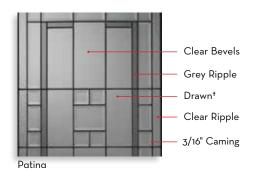















• Privacy Guide. See pages 4 and 5.



0764 / 2515 / 0764 with Custom Transom

<sup>†</sup> Drawn glass often contains surface imperfections. They are not considered defects. See page 6 for more information.

# Royston









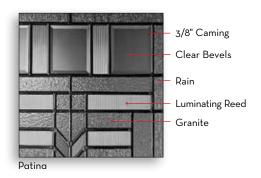
0848 / 2248 / 0848



• Privacy Guide. See pages 4 and 5.

| Royston | 0836* | 2236* | 0848 | 2248 | 0764* | 2264 | 2208* | 2215* | 2515 |
|---------|-------|-------|------|------|-------|------|-------|-------|------|
| Patina  |       | •     | •    | •    | •     | •    | •     | •     | •    |

NOTE: Custom transom and sidelites are available. Contact your local dealer for more information. \*Available with Solution Series frame.







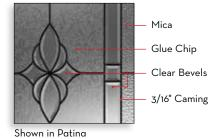
0764 / 1842OV / 0764 with Custom Transom Zinc





221OSB Patina

O836 / 2236 Brass



| Niagara | 0836* | 2236* | 0848 | 2248 | 0764* | 1842OV | 2210SB |
|---------|-------|-------|------|------|-------|--------|--------|
| Brass   |       |       |      |      |       |        |        |
| Patina  | •     | •     | •    | •    |       |        |        |
| Zinc    |       |       |      |      |       |        |        |

NOTE: Custom transom and sidelites are available. Contact your local dealer for more information. \*Available with Solution Series frame.




Privacy Guide. See pages 4 and 5.

## Perimeter






## Verona





Mainlites and Sidelites are reversible. Simply rotate the insert to create the look that works for you.



Wrought Iron



0848 / 2248



2264 / 0764



2248 / 2248 with Custom Transom

|   | Verona       | 0848 | 2248 | 0764 | 2264 |
|---|--------------|------|------|------|------|
| ) | Wrought Iron | •    | •    |      |      |


NOTE: Custom transom and sidelites are available. Contact your local dealer for more information.

• Privacy Guide. See pages 4 and 5.

Glass size: O764 / 2515 / O764 Door: Fiberglass DRG6C w/ Dentil shelf Sidelite: Fiberglass OAKOO



Privacy Guide. See pages 4 and 5.





| 1 | Riverton | 0836* |  | 0848 | 2248 | 0764* | 2064 | 2264 | 2215* | 2515 |  |
|---|----------|-------|--|------|------|-------|------|------|-------|------|--|
|   | V-Groove |       |  |      |      |       |      |      |       |      |  |

NOTE: Custom transom and sidelites are not available for this design. \*Available with Solution Series frame.

### **Retro Series**



## **DOORLITE SIZES**



















## **GLASS OPTIONS**









### **Solution Series**



### AT THE INTERSECTION OF FORM AND FUNCTION

Thoughtful, clean lines, simple design, and peace of mind. These guiding Solution Series. Offering a selection of glass textures in sizes that allow your door to be the star.

A perfect complement to the glass is our Solutions Frame. Our unique gaps or screw plugs. Our patented\* technology uses a compression seal and interlocking joints to adhere to your door, creating a powerful bond. and melting in high heat areas so it can be used with any color finish. Our textured frame comes in two colors to

Glass Size: 2208 Rain (x5) Door: SMOOO

# Solution Series - Door Design Options



#### PATENTED FRAME DESIGN



#### **PRODUCT FEATURES**

- Available in white or tan
- Shaker style low profile
- · No screws, plugs, or holes
- Textured vertical grain pattern
- Patented frame system
- · Connects modern, craftsman, or mid-century architectural styles
- Available in 10 sizes -- 0764, 0806, 0808, 0836, 2203, 2208, 2210, 2215, 2217 and 2236. 2215 size also available with 3-Lite and 6-Lite SDL Bars.

### FRAME DETAIL Side Profile




Front Profile



## Solution Series - Size and Glass Options

### Select from one of our designs, or create your own. (Doors shown are 6/8 in height.)

### **DOORLITE SIZES**



Note: Design layouts for 8/0 doors available. Contact your dealer for more information. \*External bars.

### **GLASS OPTIONS**





# Internal Blinds Between Glass



## **MAINLITES**









2080 or 2280 (8ft)


### **SIDELITE**





### **BENEFITS**

- Blinds between glass require no dusting
- No exposed cords
- One control system provides raise/lower AND tilt options in one easy operator design
- 12.5mm white slats



# **Venting Doorlites**



## **Venting Doorlites "EZ" Lift**



Our EZ Lift vent incorporates a spring assist, making it very easy to operate. No more bending down. Simply unlock, and adjust.

- All precision injection molded parts
- Spring assist for easy operation
- Maintenance free
- Cam lock for your piece of mind
- Removable screen
- Full half vent for maximum air flow



Locking Latch



Window Handle for Easy Operation

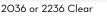






### HALF VENT







2236 Internal Grid\* 12L



2236\* Rain

- All precision injection molded parts
- Ergonomic handle design combines functionality with a modern look
- Reinforced latch system allows for travel free operation
- Removable screen
- \*Note: Contact your dealer for a complete list of grid and glass options available in your area.



### **VENTING EXTENSIONS**

Now you take our standard half vent and make it into a full view insert by adding our unique Venting Extension.



2236 with Extension

- Extensions interlocks with our 2236 creating a full view doorlite
- Venting in middle of door allows for easier operation
- No more damaged screens from pets


# **Venting Doorlite - Options**



We now offer our venting products with a twist...Black exterior and White interior! Our exterior components are not painted. All parts are moulded using 100% black material, ensuring durabitly and performance. Now you can create a more dramatic look, without compromise.



Outside






\*Featuring "EZ" Lift

## Standard Doorlite - One Lites

### **CLEAR ONE LITE**






## 2236 One Lite

### Want privacy in your doorlite... Consider these obscure glass options

O880 (8ft)

2080 (8ft)

228O (8ft)



### TRADITIONAL





















2248 12L White Internal Grid

### PRAIRIE

2264 15L





2215 3L



2215 6L











STANDARD GRIDS

Indicate bar preference when ordering.



5/8" x 1/4" Flat Bar White





### Need more performance in your doorlite... Consider

### Cardinal LoE<sup>2</sup>-272 Glass

Available in the clear and white internal grid options, the insulating value of Cardinal's  $Lo\bar{E}^2$ -272 patented coating is nearly double that of an ordinary insulated glass unit. In winter, LoE2-272 reflects heat back into the room. In summer, it rejects the sun's heat and damaging UV rays. The coating is virtually invisible to the eye yet blocks 84% of the sun's harmful ultraviolet rays. In fact, LoĒ<sup>2</sup>-272 is the clearest, highest performing glass you can buy.

Some items are special order. For a complete list of sizes, glass and grid options available in your area, contact your dealer for more information.

### SPECIAL ORDER GRIDS

Additional grid options available in various colours, sizes and patterns, contact your dealer for more information.



0764 / 2064 or 2264 / 0764 White Internal Grid

Design your entrance using the following suggestions as your guide. Contact your dealer for more information.

| DOOR         | SIDELITE OPTIONS         | DOOR         | SIDELITE OPTIONS |
|--------------|--------------------------|--------------|------------------|
| 2208 or 2210 | O836 O764                | O848×2       | O848 O764        |
| 2215 or 2217 | 0764                     | 2248         | O848 O764        |
| 2515         | 0764                     | 1842OV       | 0764             |
| 0764x2       | 0764                     | 221OC        | O836 O764        |
| 2064 or 2264 | 0764                     | 221OSB       | O836 O764        |
| O836x2       | 0836 O764                | 2080 or 2280 | 0880             |
| 2036 or 2236 | 0836 0764                | 0880x2       | 0880             |
| _            | ot High Entrance OV. Ove |              |                  |

Indicates an 8-foot High Entrance

**OV**: Oval **SB**: Sunburst Top **C**: Camber Top

Our complete series of "Elite" frames, whether injection moulded or extruded PVC, all have a matching woodgrain with a low profile and screw plug system.

Our Colonial "Plus" PVC frame profile is raised with a smooth (white) or woodgrain (tan) surface. It also comes with the continuous screw strip cover feature.

Our Mid-Century Modern (MCM) frame profile features a clean, contemporary look. It also comes with the continuous screw strip cover feature.

Our Solutions frame, featuring our patented\* compression seal technology, eliminates the need for screws, ensuring a seamless profile. \*US Patent Number 9,617,779

For a more detailed breakdown of our different frame options, please refer to the following:



**ELITE WHITE FRAME** - This is our Standard Maintenance Free White Frame

(Does not require painting). Specifications are:

Construction - Injected Moulded Low Profile

Surface - Woodgrain

Material - White Polypropylene or White PVC

Glazing Material - White foam adhesive on both channels

(frame to glass & frame to door) or rubber gasket (PVC)

Plugs - Used to cover screw holes

Note: 18420V has a raised profile.



**ELITE TAN FRAME** - This is our Standard Frame for Painting or Staining.

Specifications as follows:

Construction - Injected Moulded Low Profile

Surface - Woodgrain

Material - TAN PC/ABS or Tan PVC

Glazing Material - Foam tape on both channels (black two sided tape frame to glass

& white one sided tape frame to door) or rubber gasket (PVC)

Plugs - Used to cover screw holes

Note: 18420V has a raised profile.



COLONIAL "PLUS" PVC FRAME - This is our Raised Profile PVC Frame.

Specifications as follows:

Construction - Extruded Raised Profile w/mechanical joints (glued)

Surface - Smooth (White) or Woodgrain (Tan)

Material - White PVC (does not require painting) or Tan PVC (for staining or painting)

Glazing Material - Co-Extruded colour matched rubber gasket on both channels

(frame to glass & frame to door)

Strips - Continuous strips to cover screw holes

Note: Not available in round tops and ovals.



MCM PVC FRAME - This is our Flat Profile PVC Frame. Specifications as follows:

Construction - Extruded Flat Profile w/mechanical joints (glued)

Surface - Smooth (White)

Material - White PVC (does not require painting)

Glazing Material - Co-Extruded colour matched rubber gasket on both channels

(frame to glass & frame to door)

Strips - Continuous strips to cover screw holes

Note: Not available in round tops and ovals.



**SOLUTION SERIES FRAME** - This is our Flat Profile ABS Frame. Specifications as follows:

Construction - Injected Moulded Flat Low Profile

Surface - Woodgrain

Material - White ABS (for painting) or Tan ABS (for staining)

Glazing Material - Foam tape on both channels (black two sided tape frame to glass & white one-sided tape frame to door)

Screwless Frame - No screws, no screw plugs, no screw strips

Sizes - 0764, 0806, 0808, 0836, 2203, 2208, 2210, 2217, 2236, 2215 (1-Lite, 3-Lite, & 6-Lite) Only.

# Size Specifications

Please refer to the following guide to confirm what sizes are available in our different product choices. Contact your dealer for product availability in your area.


|                         | NAME        |       |      |      |      |      |      |      |      |      |      |      |               |               |            |            |      |      |      |      |      |        |        |       |         |       |        |      |         |         |
|-------------------------|-------------|-------|------|------|------|------|------|------|------|------|------|------|---------------|---------------|------------|------------|------|------|------|------|------|--------|--------|-------|---------|-------|--------|------|---------|---------|
|                         |             | PAGE  | 0836 | 2236 | 0848 | 2248 | 0764 | 2064 | 2264 | 2203 | 9080 | 0808 | 2215 (3-lite) | 2215 (6-lite) | O880 (8ft) | 228O (8ft) | 2208 | 2210 | 2217 | 2215 | 2515 | 18420V | 2210SB | 2210C | Custom* | Brass | Patina | Zinc | Wrought | Privacy |
|                         | Adelaide    | 24    | -    | -    | -    | -    | -    |      | -    |      |      |      |               |               |            |            |      |      |      | •    | •    |        |        | -     | -       |       | -      |      |         | 8       |
|                         | Artisan     | 26    | -    | -    | -    | -    | -    | -    | -    |      |      |      |               |               | -          | -          |      |      |      |      | -    |        |        |       | -       |       | -      |      |         | 7       |
|                         | Cantebury   | 22    | -    | -    | -    | -    | -    |      |      |      |      |      |               |               |            |            |      |      |      |      |      | -      |        | -     | -       |       | -      |      |         | 8       |
|                         | Eastmont    | 16    | -    | -    | =    | =    | =    |      | -    |      |      |      |               |               |            |            | =    |      |      | •    |      |        |        |       | -       |       | -      |      |         | 8       |
|                         | Everton     | 35    | -    | -    | -    | -    | -    |      | -    |      |      |      |               |               |            |            |      |      |      |      |      | -      |        |       | -       |       | -      | -    |         | 7       |
|                         | Granville   | 15    | -    | -    | -    | -    | =    |      | -    |      |      |      |               |               |            |            |      |      |      |      |      |        |        |       | -       |       | -      |      |         | 7       |
|                         | Harlow      | 30    | -    | =    | =    | =    | =    |      | -    |      |      |      |               |               |            |            |      |      |      | •    | -    |        |        |       | -       |       | =      |      |         | 8       |
|                         | Hollister   | 20    | -    | -    | =    | =    | =    |      |      |      |      |      |               |               |            |            |      |      |      | -    |      |        |        |       | -       |       | =      |      |         | 7       |
| ES                      | Lexington   | 36    | -    | -    | -    | -    | -    |      | -    |      |      |      |               |               |            |            | -    |      |      | •    | -    |        |        |       | -       |       | -      |      |         | 5       |
| DECO SERIES             | Lonsdale    | 14    |      | -    |      | -    |      |      |      |      |      |      |               |               |            |            |      |      |      |      |      |        |        |       |         |       |        |      |         | 8       |
| 8                       | Manhattan   | 34    | -    | •    | -    | -    | -    |      |      |      |      |      |               |               |            |            |      |      |      | •    |      |        |        | •     | •       |       | •      |      |         | 8       |
| DE                      | Modena      | 18    | -    | -    | -    | -    | -    |      | -    |      |      |      |               |               |            |            |      |      |      |      |      |        |        |       | •       |       | -      | •    |         | 7       |
|                         | Niagara     | 39    | -    | =    | =    | =    | =    |      |      |      |      |      |               |               |            |            |      |      |      |      |      | -      | -      |       | -       | -     | -      | -    |         | 7       |
|                         | Pemberton   | 13    | -    | -    | -    | -    | -    |      | -    |      |      |      |               |               |            |            |      |      |      |      |      |        |        |       | -       |       |        |      | •       | 9       |
|                         | Perimeter   | 40    | •    | -    | -    | -    | -    | -    | -    | -    |      |      |               |               | -          | •          | -    |      | -    | •    | -    |        |        |       | •       |       |        |      |         | 8       |
|                         | Riverton    | 43    | •    | -    | -    | •    | -    | -    | -    |      |      |      |               |               |            |            |      |      |      | •    | -    |        |        |       |         |       |        |      |         | 8       |
|                         | Royston     | 38    | -    | -    | -    | -    | =    |      | -    |      |      |      |               |               |            |            | -    |      |      | -    | -    |        |        |       | -       |       | -      |      |         | 8       |
|                         | Sullivan    | 32    | -    | -    | -    | -    | -    | -    | -    |      |      |      |               |               |            |            |      |      |      |      |      |        |        |       | •       |       |        |      |         | 8       |
|                         | Verona      | 42    |      |      | -    | -    | -    |      | -    |      |      |      |               |               |            |            |      |      |      |      |      |        |        |       | -       |       |        |      | •       | 9       |
|                         | Waterton    | 33    | -    | -    | -    | -    | -    |      |      |      |      |      |               |               |            |            | -    |      |      |      |      |        |        |       | -       |       | -      |      |         | 5       |
| .0                      | Winslow     | 12    | -    | -    | -    | -    | -    |      |      |      |      |      |               |               |            |            |      |      |      | _    |      |        |        |       | -       | -     | -      |      |         | 7       |
| RE                      | Chords      | 45,48 |      | -    | -    | -    | -    | -    |      |      |      |      | -             | -             |            |            | -    | -    | -    | -    |      |        |        |       | -       |       |        |      |         | 8       |
| SOS                     | Mistlite    | 45,48 |      | -    | -    | -    | -    | -    |      |      |      |      | -             | -             |            |            | -    | -    | -    | -    |      |        |        |       | -       |       |        |      |         | 8       |
| RETI                    | Narrow Reed | 45,48 |      | -    | -    | -    | -    | -    | -    | -    | -    | -    | -             | -             |            |            | -    | -    | -    |      |      |        |        |       | -       |       |        |      |         | 8       |
| SOLUTION / RETRO SERIES | Rain        | 45,48 |      | -    | -    | -    | -    | -    | -    | -    | -    | -    | -             | -             |            |            | -    | -    | -    | •    |      |        |        |       | •       |       |        |      |         | 9       |
| Š                       | Sandblast   | 45,48 |      | -    | -    | -    | =    | -    | -    | -    | -    | -    | =             | -             |            |            | -    | -    | -    | •    |      |        |        |       | -       |       |        |      |         | 9       |
| SO                      | Sable       | 45,48 | -    | •    | -    | -    | -    | -    |      |      |      |      | -             | -             |            |            | -    | -    | •    | -    |      |        |        |       | •       |       |        |      |         | 8       |

<sup>\*</sup>Custom: Transom and Sidelites available as special order for Decorative, Retro and Solutions Series. Exceptions Noted. Please contact your dealer for more information.

Note: Due to ongoing product development we reserve the right to make changes in design, materials and specifications without notice.







## Canada

WEST SURREY, BC

T 604.533.4111 TF 877.933.4111

**EAST**BURLINGTON, ON

T 905.335.1559 TF 888.335.1559

DEALER STAMP

## USA

WEST RENTON, WA

T 425.251.8685 TF 800.929.3371

EAST
ASHTABULA, OH
TF 800.929.3371

**RUSSIA, OH TF** 800.762.1229

**TAMPA, FL TF** 800.966.7753

